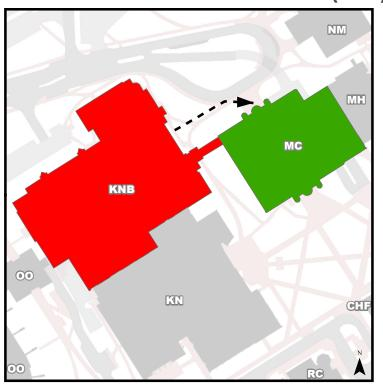


- A. Activate the **nearest** fire alarm pull station along exit path.
- B. Take coat and keys if immediately available.
- C. Evacuate building through the nearest exit. **Use stairs, do not use elevators.**
- D. Close all doors along your exit route.
- E. Move away from the building & proceed to Assembly Point

If you have information regarding the emergency call Campus Security at **403-220-5333** from a safe location

Evacuation Assembly Point MacEwan Student Centre (MC)



Building You Are In

Assembly Point During an Emergency

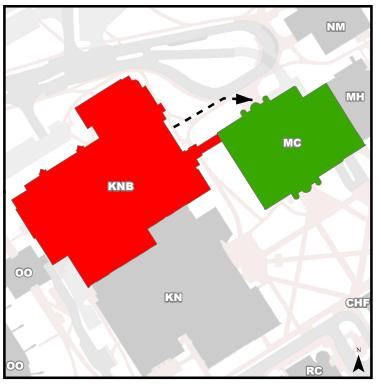
Kinesiology B (Jack Simpson Gym) (KNB) Floor: 01 **EXIT EXIT** MC **EXIT EXIT** KN Legend Rooms Staircases Washrooms Hallways Elevators You Are Here



- A. Activate the **nearest** fire alarm pull station along exit path.
- B. Take coat and keys if immediately available.
- C. Evacuate building through the nearest exit. **Use stairs, do not use elevators.**
- D. Close all doors along your exit route.
- E. Move away from the building & proceed to Assembly Point

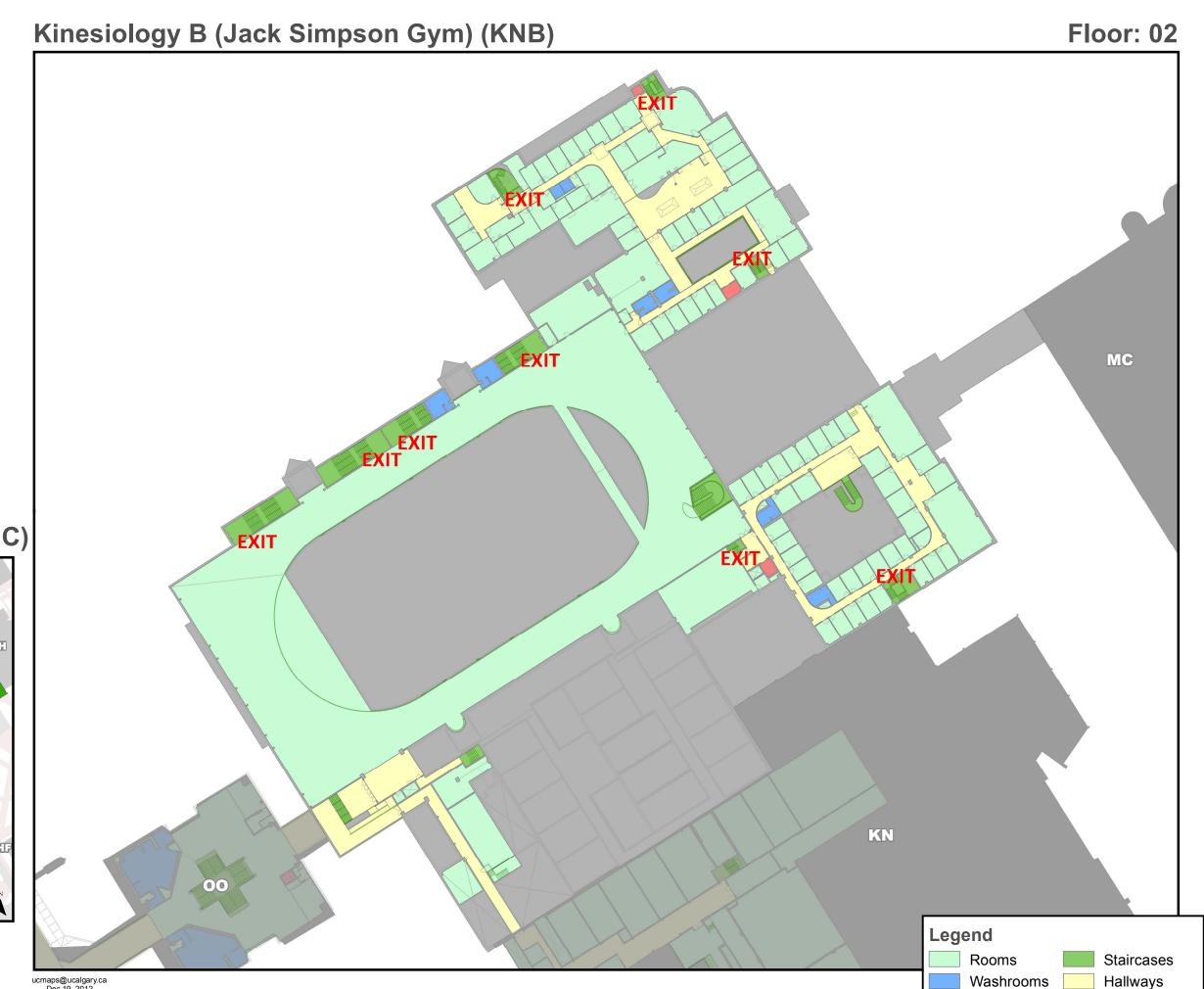
If you have information regarding the emergency call Campus Security at **403-220-5333** from a safe location

Evacuation Assembly Point MacEwan Student Centre (MC)



Building You Are In

Assembly Point During an Emergency



Elevators

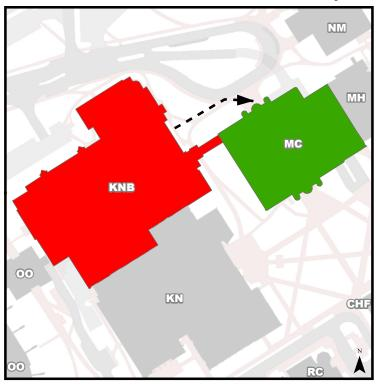
You Are Here



- A. Activate the **nearest** fire alarm pull station along exit path.
- B. Take coat and keys if immediately available.
- C. Evacuate building through the nearest exit. **Use stairs, do not use elevators.**
- D. Close all doors along your exit route.
- E. Move away from the building & proceed to Assembly Point

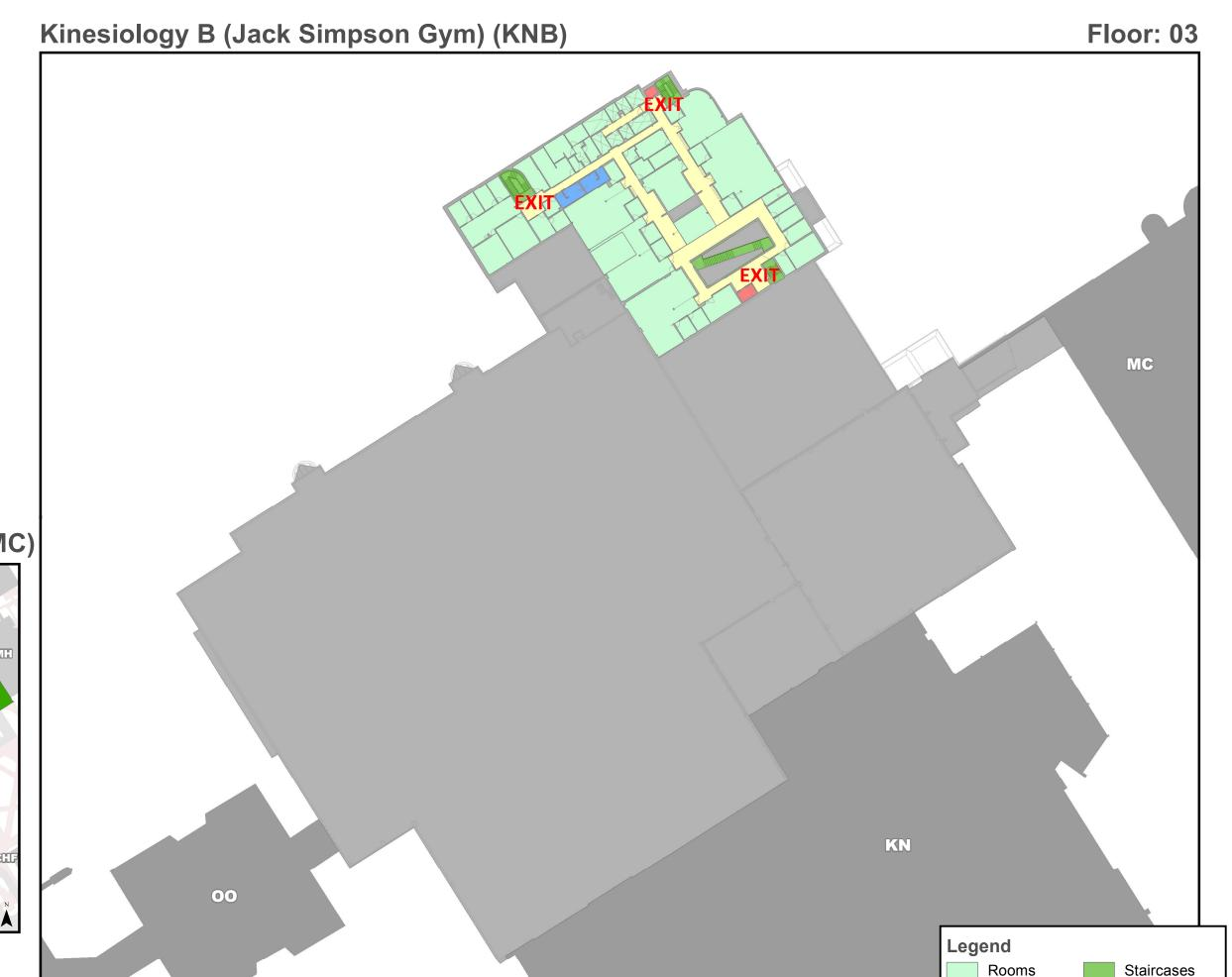
If you have information regarding the emergency call Campus Security at **403-220-5333** from a safe location

Evacuation Assembly Point MacEwan Student Centre (MC)



Building You Are In

Assembly Point During an Emergency



Washrooms

Elevators

Hallways

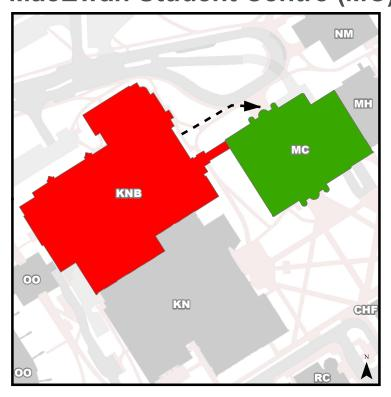
You Are Here



- A. Activate the **nearest** fire alarm pull station along exit path.
- B. Take coat and keys if immediately available.
- C. Evacuate building through the nearest exit. **Use stairs, do not use elevators.**
- D. Close all doors along your exit route.
- E. Move away from the building & proceed to Assembly Point

If you have information regarding the emergency call Campus Security at **403-220-5333** from a safe location

Evacuation Assembly Point MacEwan Student Centre (MC)



Building You Are In

Assembly Point During an Emergency

00



MC

Staircases

You Are Here

Hallways

KN

Legend

Rooms

Washrooms

Elevators



- A. Activate the **nearest** fire alarm pull station along exit path.
- B. Take coat and keys if immediately available.
- C. Evacuate building through the nearest exit. **Use stairs, do not use elevators.**
- D. Close all doors along your exit route.
- E. Move away from the building & proceed to Assembly Point

If you have information regarding the emergency call Campus Security at **403-220-5333** from a safe location

Evacuation Assembly Point MacEwan Student Centre (MC)

