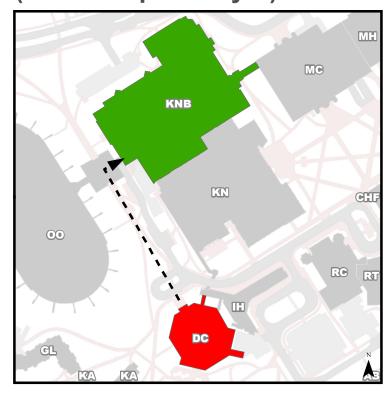


## **Emergency Evacuation Procedures**

- A. Activate the **nearest** fire alarm pull station along exit path.
- B. Take coat and keys if immediately available.
- C. Evacuate building through the nearest exit. **Use stairs, do not use elevators.**
- D. Close all doors along your exit route.
- E. Move away from the building & proceed to Assembly Point


If you have information regarding the emergency call Campus Security at **403-220-5333** from a safe location

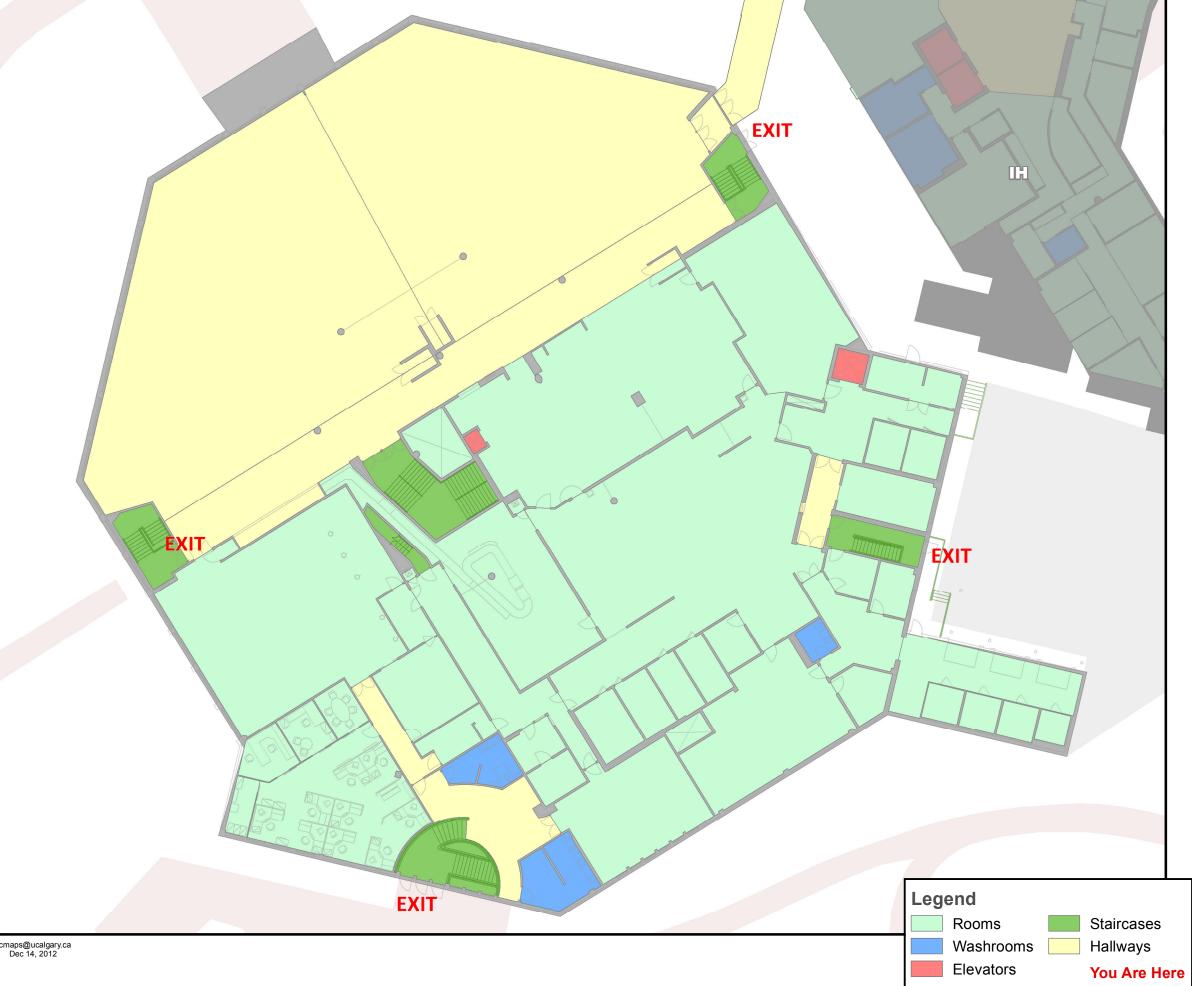
## **Evacuation Assembly Point Kinesiology B (Jack Simpson Gym)**



Building You Are In

Assembly Point During an Emergency





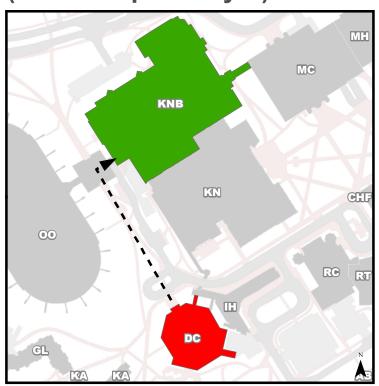


## **Emergency Evacuation Procedures**

- A. Activate the **nearest** fire alarm pull station along exit path.
- B. Take coat and keys if immediately available.
- C. Evacuate building through the nearest exit. **Use stairs, do not use elevators.**
- D. Close all doors along your exit route.
- E. Move away from the building & proceed to Assembly Point

If you have information regarding the emergency call Campus Security at **403-220-5333** from a safe location

## **Evacuation Assembly Point Kinesiology B (Jack Simpson Gym)**



Building You Are In

Assembly Point During an Emergency

Dining Centre (DC) Floor: B1

