## **Engineering Block D - Basement**

# $\bigwedge_{N}$ Metres UCMAPS @ucalgary.ca

## **Emergency Evacuation Procedures**

- A. Activate the **NEAREST FIRE ALARM PULL STATION**, located along exit path.
- B. Take coat and keys if immediately available.
- C. Evacuate building through the nearest exit. Use stairs **DO NOT USE ELEVATORS.**
- D. Close all doors along your exit route.
- E. If directed by wardens, follow their instructions.
- F. Move away from the building and proceed to the Assembly Point.

If you have information regarding the emergency call **Campus Security** at **403-220-5333** from a safe location.

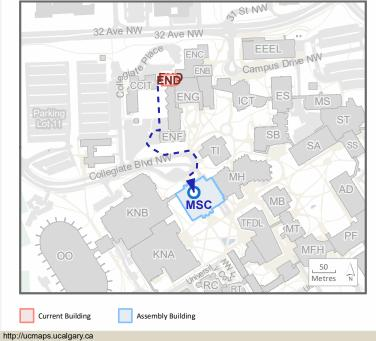
#### Legend

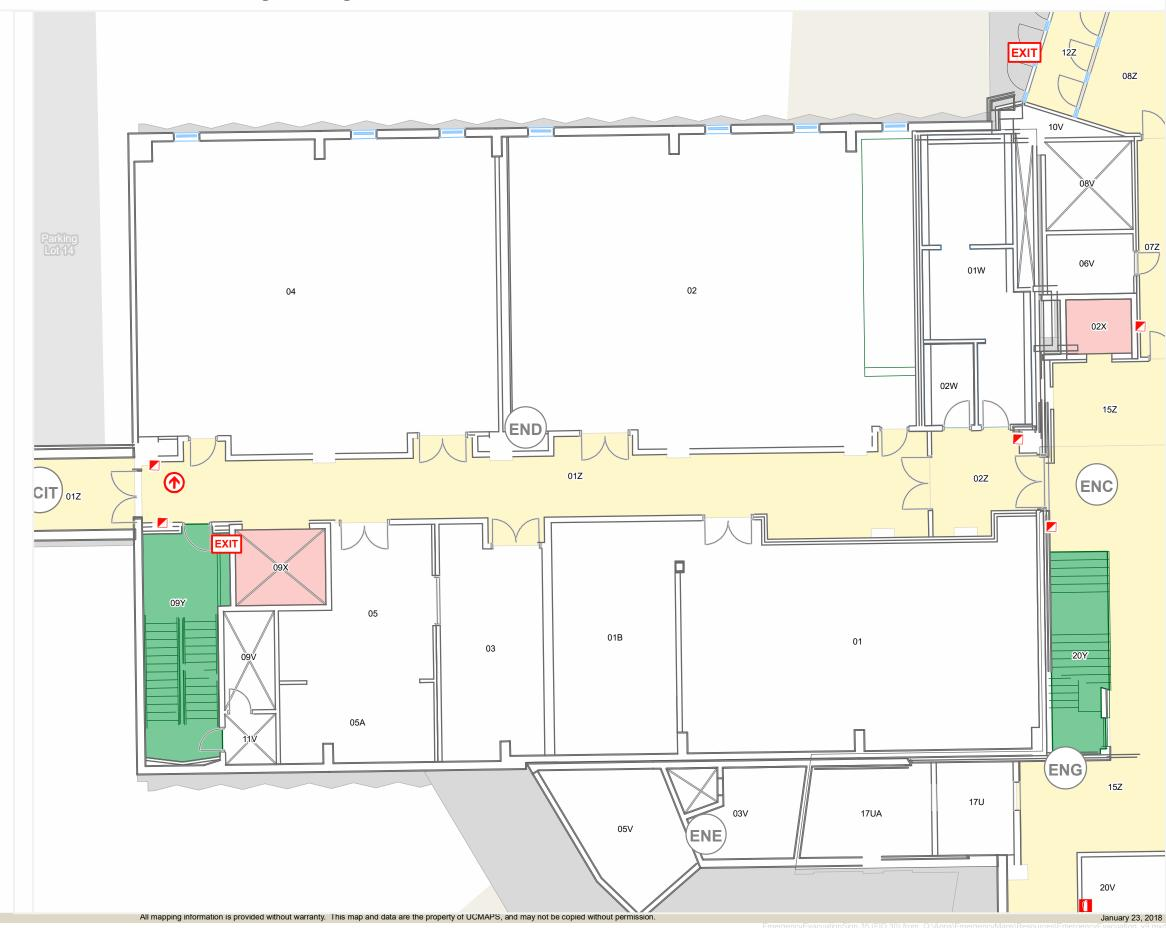
You Are Here

Pull Stations

Fire Extinguishers

## **Assembly Point:**





## **Engineering Block D - Basement**

# \( \sum\_{N} \) \( \sum\_{Metres} \) \( \text{UCMAPS} \) \( \text{@ucalgary.ca} \)

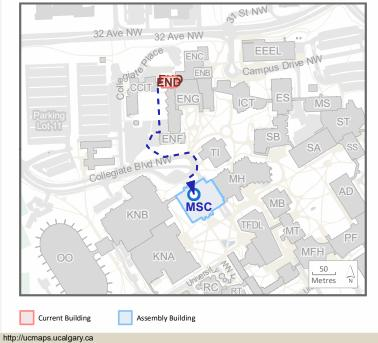
## **Emergency Evacuation Procedures**

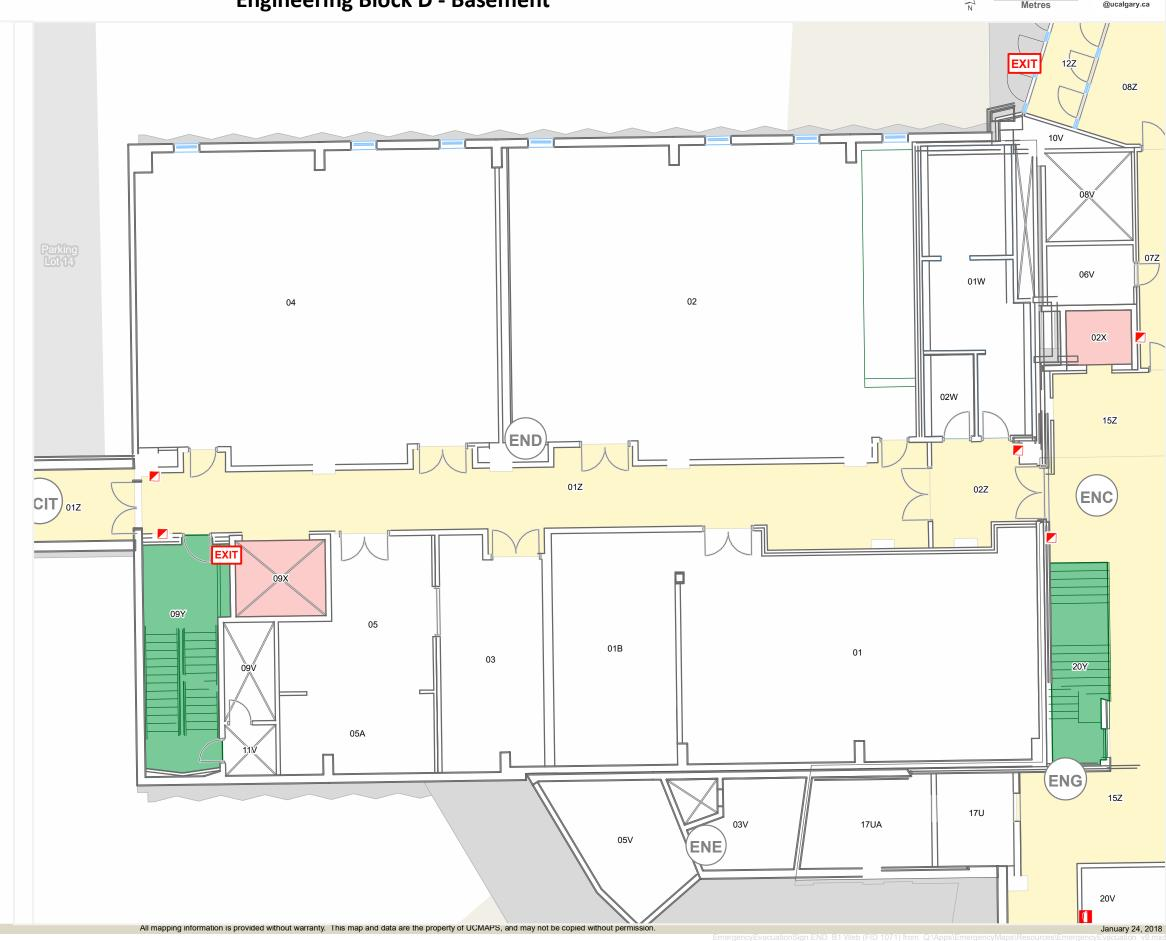
- A. Activate the **NEAREST FIRE ALARM PULL STATION**, located along exit path.
- B. Take coat and keys if immediately available.
- C. Evacuate building through the nearest exit. Use stairs **DO NOT USE ELEVATORS.**
- D. Close all doors along your exit route.
- E. If directed by wardens, follow their instructions.
- F. Move away from the building and proceed to the Assembly Point.

If you have information regarding the emergency call **Campus Security** at **403-220-5333** from a safe location.



## **Assembly Point:**





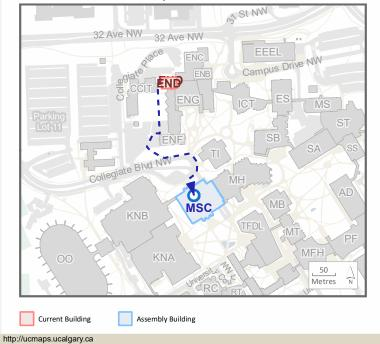
## **Emergency Evacuation Procedures**

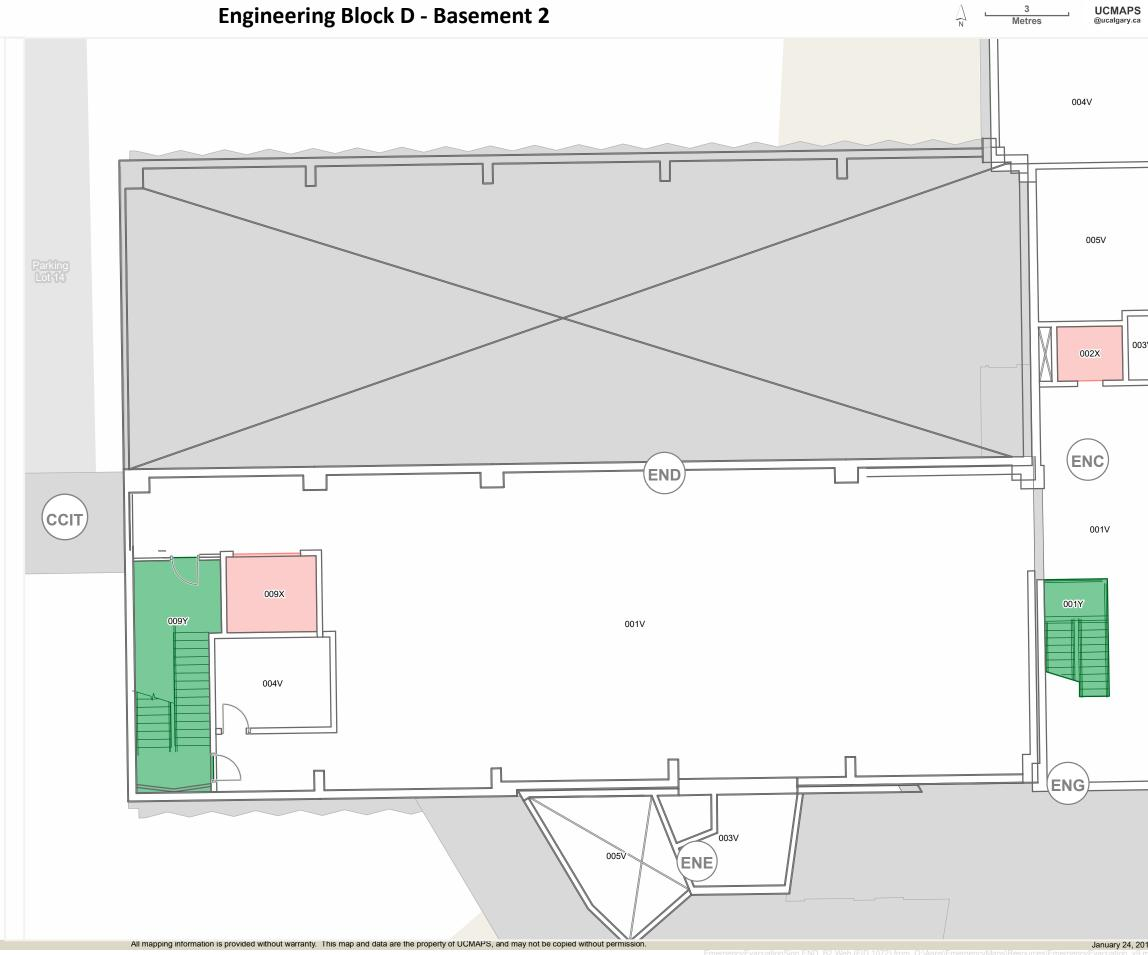
- A. Activate the **NEAREST FIRE ALARM PULL STATION**, located along exit path.
- B. Take coat and keys if immediately available.
- C. Evacuate building through the nearest exit. Use stairs **DO NOT USE ELEVATORS.**
- D. Close all doors along your exit route.
- E. If directed by wardens, follow their instructions.
- F. Move away from the building and proceed to the Assembly Point.

If you have information regarding the emergency call **Campus Security** at **403-220-5333** from a safe location.

Legend

## **Assembly Point:**





# **Engineering Block D - First Floor**

## **Emergency Evacuation Procedures**

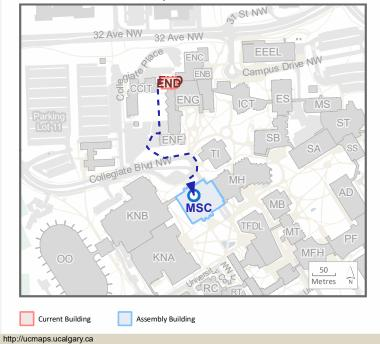
- A. Activate the **NEAREST FIRE ALARM PULL STATION**, located along exit path.
- B. Take coat and keys if immediately available.
- C. Evacuate building through the nearest exit. Use stairs - DO NOT USE ELEVATORS.
- D. Close all doors along your exit route.
- E. If directed by wardens, follow their instructions.
- F. Move away from the building and proceed to the Assembly Point.

If you have information regarding the emergency call Campus Security at 403-220-5333 from a safe location.





## **Assembly Point:**





# **Engineering Block D - First Floor**

## **Emergency Evacuation Procedures**

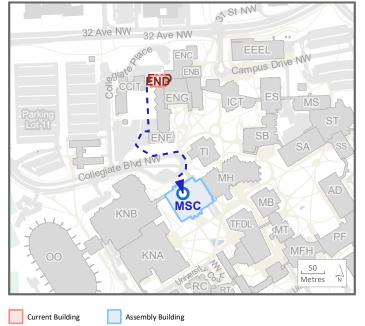
- A. Activate the **NEAREST FIRE ALARM PULL STATION**, located along exit path.
- B. Take coat and keys if immediately available.
- C. Evacuate building through the nearest exit. Use stairs **DO NOT USE ELEVATORS.**
- D. Close all doors along your exit route.
- E. If directed by wardens, follow their instructions.
- F. Move away from the building and proceed to the Assembly Point.

If you have information regarding the emergency call **Campus Security** at **403-220-5333** from a safe location.



## **Assembly Point:**

http://ucmaps.ucalgary.ca





## **Engineering Block D - Second Floor**

## **Emergency Evacuation Procedures**

- A. Activate the **NEAREST FIRE ALARM PULL STATION**, located along exit path.
- B. Take coat and keys if immediately available.
- C. Evacuate building through the nearest exit. Use stairs **DO NOT USE ELEVATORS.**
- D. Close all doors along your exit route.
- E. If directed by wardens, follow their instructions.
- F. Move away from the building and proceed to the Assembly Point.

If you have information regarding the emergency call **Campus Security** at **403-220-5333** from a safe location.

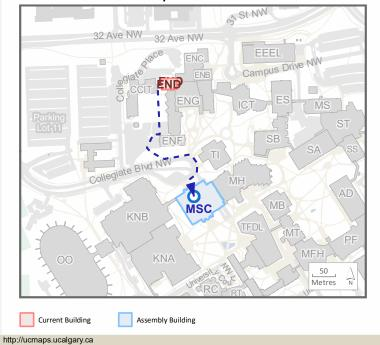
#### Legend

You Are Here

Pull Stations

Fire Extinguishers

## **Assembly Point:**





## **Engineering Block D - Second Floor**

## 3 UCMAPS Metres @ucalgary.ca

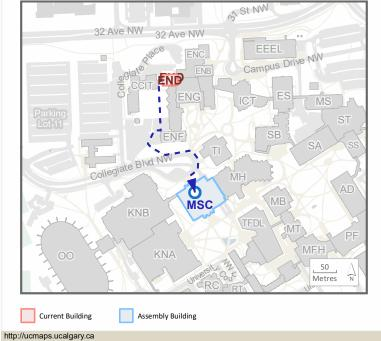
## **Emergency Evacuation Procedures**

- A. Activate the **NEAREST FIRE ALARM PULL STATION**, located along exit path.
- B. Take coat and keys if immediately available.
- C. Evacuate building through the nearest exit. Use stairs **DO NOT USE ELEVATORS.**
- D. Close all doors along your exit route.
- E. If directed by wardens, follow their instructions.
- F. Move away from the building and proceed to the Assembly Point.

If you have information regarding the emergency call **Campus Security** at **403-220-5333** from a safe location.









## **Engineering Block D - Third Floor**

## **Emergency Evacuation Procedures**

- A. Activate the **NEAREST FIRE ALARM PULL STATION**, located along exit path.
- B. Take coat and keys if immediately available.
- C. Evacuate building through the nearest exit. Use stairs **DO NOT USE ELEVATORS.**
- D. Close all doors along your exit route.
- E. If directed by wardens, follow their instructions.
- F. Move away from the building and proceed to the Assembly Point.

If you have information regarding the emergency call **Campus Security** at **403-220-5333** from a safe location.

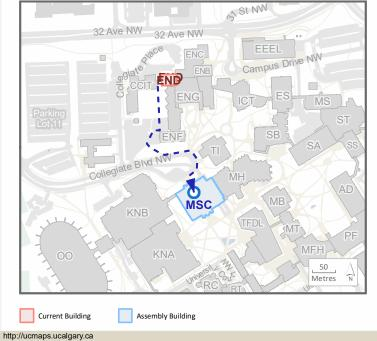
#### Legend

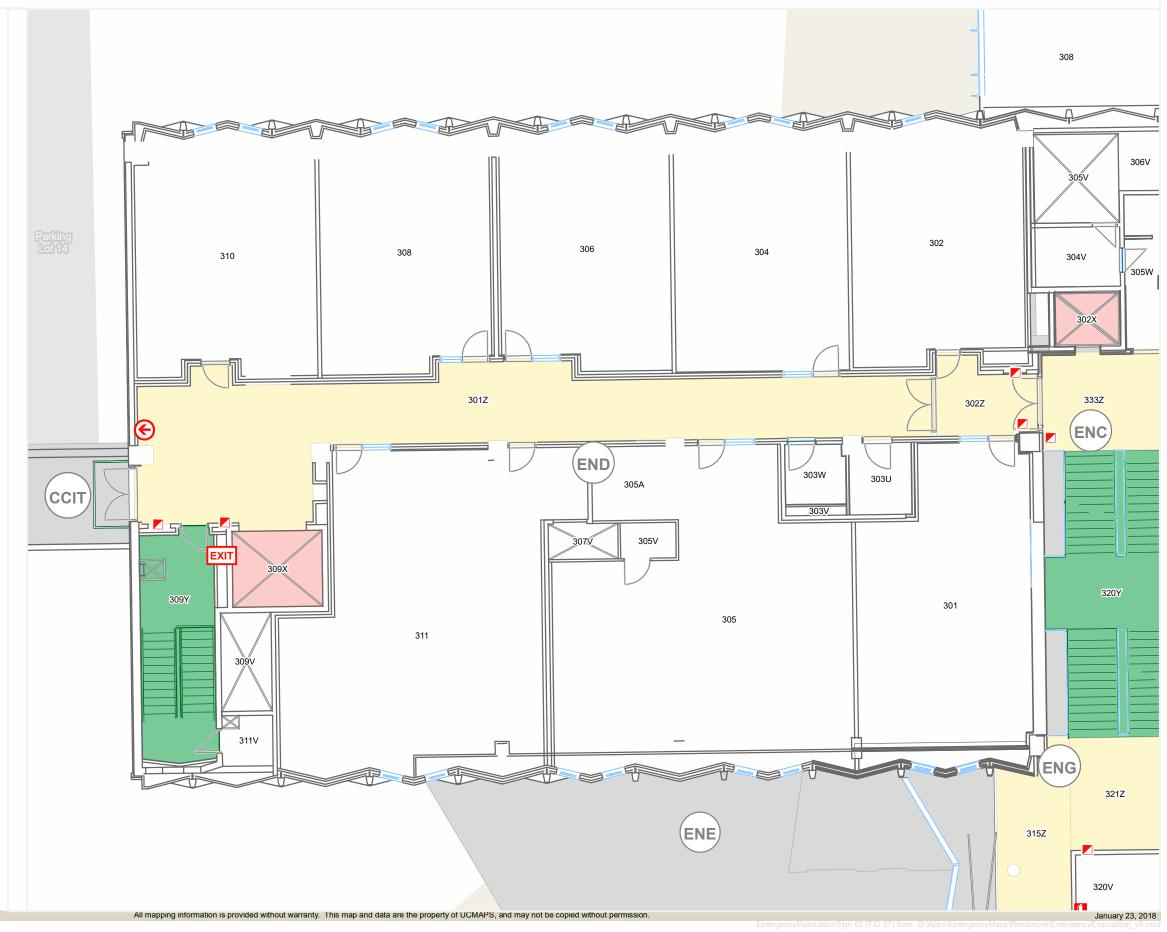
You Are Here

Pull Stations

Fire Extinguishers

## **Assembly Point:**





# **Engineering Block D - Third Floor**

## Metres UCMAPS @ucalgary.ca

## **Emergency Evacuation Procedures**

- A. Activate the **NEAREST FIRE ALARM PULL STATION**, located along exit path.
- B. Take coat and keys if immediately available.
- C. Evacuate building through the nearest exit. Use stairs **DO NOT USE ELEVATORS.**
- D. Close all doors along your exit route.
- E. If directed by wardens, follow their instructions.
- F. Move away from the building and proceed to the Assembly Point.

If you have information regarding the emergency call **Campus Security** at **403-220-5333** from a safe location.





## **Assembly Point:**

